


LTL Carrier Performance Report

As we change our calendars and move into 2023, Reconex is also changing some of the reporting around carrier performance. This month we are showing the top 5 national and regional performing carriers with a qualification around shipment volume. We don't list every carrier, but all statistics are available on-demand for any carrier or shipper interested in THEIR profile.

Carrier performance from a high level is an excellent gauge for getting a read on the industry itself and its patterns over time. Still, ultimately it's all about your specific experience for your business and your carrier lineup. Hence, we encourage you to view this data within Reconex TMS or reach out to our Client Services team for a deeper dive.







LTL Carrier Performance December 2022

	CARRIER	PERFORMANCE	ISSUES	DAMAGE	LATE	LOST	MISSED PU	SHORT
	Overall	87.97%	12.03%	0.20%	9.09%	0.17%	2.41%	0.31%
National Top 5 Performing Carriers	FedEx Freight R&L SAIA Estes ODFL	91.62% 89.20% 87.16% 86.51% 82.89%	8.38% 10.80% 12.84% 13.49% 17.11%	0.08% 0.12% 0.00% 0.87% 0.08%	7.31% 8.81% 11.48% 6.19% 16.12%	0.08% 0.02% 0.76% 0.99% 0.17%	0.84% 1.74% 0.60% 5.45% 0.58%	0.15% 0.10% 0.15% 0.50% 0.25%
Regional Top 5 Performing Carriers	SEFL Averitt A. Duie Pitt-Ohio AAA	96.20% 95.17% 94.53% 93.14% 92.47%	3.80% 4.83% 5.47% 6.86% 7.53%	0.00% 0.00% 0.36% 0.86% 0.00%	1.95% 3.79% 1.46% 3.43% 4.33%	0.19% 0.00% 0.36% 0.00% 0.00%	1.56% 1.03% 2.92% 2.57% 3.04%	0.10% 0.00% 0.36% 0.00% 0.16%



^{*}Higher Performing / Higher Volume Carriers*



LTL Carrier Performance Last 12 Months (2022)

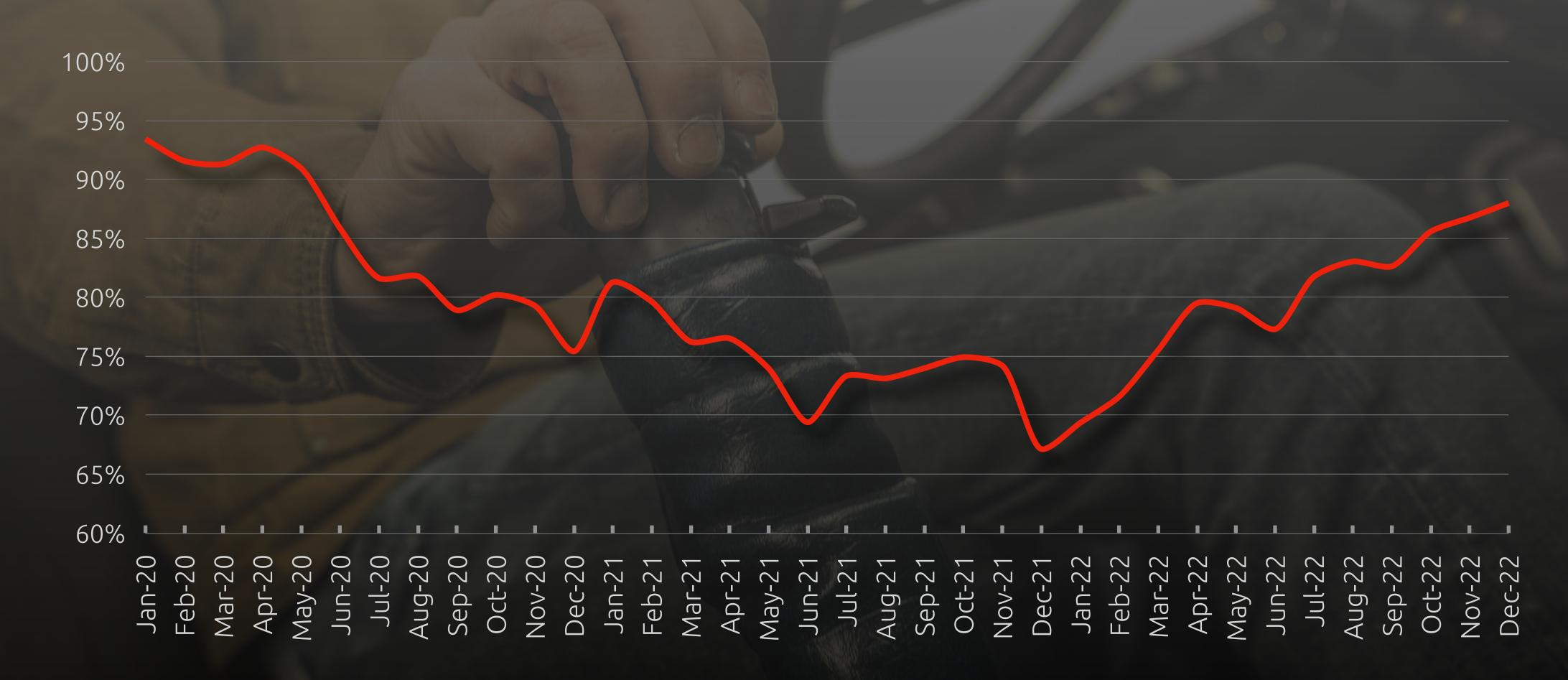
	CARRIER	PERFORMANCE	ISSUES	DAMAGE	LATE	LOST	MISSED PU	SHORT
	Overall	79.91%	20.09%	0.33%	16.92%	0.19%	2.65%	0.39%
National Top 5 Performing Carriers	R&L FedEx Freight ODFL Estes SAIA	90.66% 83.69% 80.57% 73.05% 70.92%	9.34% 16.31% 19.43% 26.95% 29.08%	0.30% 0.14% 0.17% 1.10% 0.35%	6.67% 15.25% 18.37% 20.43% 26.79%	0.10% 0.07% 0.08% 0.69% 0.30%	2.25% 0.82% 0.58% 4.86% 1.79%	0.16% 0.15% 0.41% 0.65% 0.26%
Regional Top 5 Performing Carriers	SEFL Dayton A. Duie Averitt Pitt-Ohio	92.15% 89.98% 88.46% 83.00% 82.64%	7.85% 10.02% 11.54% 17.00% 17.36%	0.10% 0.13% 0.13% 0.17% 0.50%	5.24% 8.22% 8.94% 15.68% 14.48%	0.14% 0.02% 0.13% 0.02% 0.04%	2.35% 1.70% 2.35% 1.15% 2.30%	0.13% 0.04% 0.11% 0.10% 0.21%



^{*}Higher Performing / Higher Volume Carriers*



LTL Carrier Performance Past 36 months

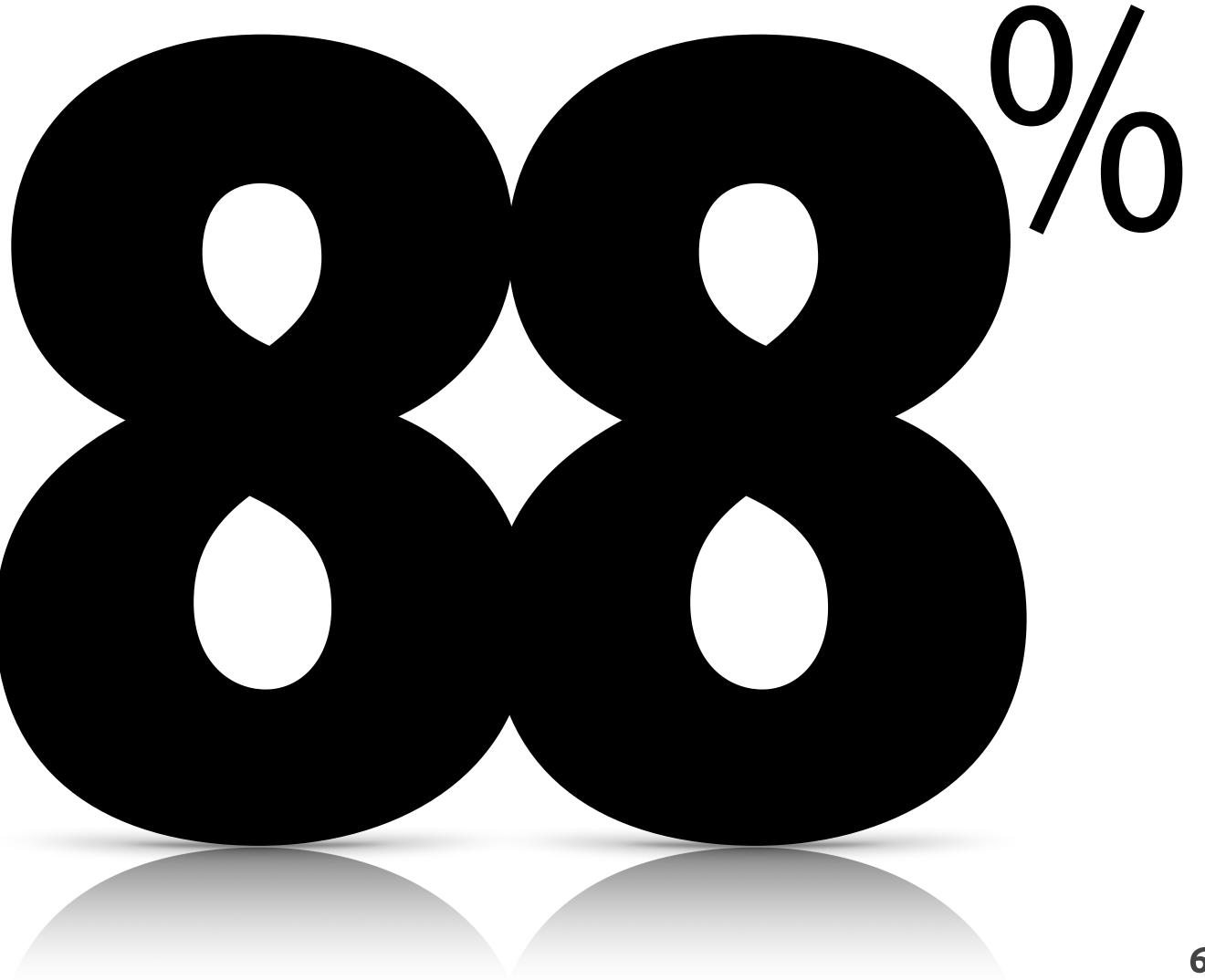






LTL Carrier Performance Report

Overall carrier performance hit 88.0% in December 2022, the highest since May 2020. Lower volumes, variable weather (weather-related issues are NOT failures), and rolling location shutdowns helped boost performance. So far, January is looking lower, but it takes time for all issues to work through the system.







Top-performing Carriers





NATIONAL CARRIER 2022

Congratulations to R&L Carriers for being best-performing national carrier in 2022!



REGIONAL CARRIER 2022

Congratulations to Southeastern Freight for being best-performing regional carrier in 2022!





DECEMBER 2022

Congratulations to FedEx Freight and Southeastern for being best-performing carriers in December 2022!

